



Holistic retail solution for all scenarios





About Ata Assaudia

Ata Assaudia Technology provides advice and assistance to Private, and public sector bodies in key areas such as technology transformation, operations, restructuring and performance. We can help our clients meet urgent strategic and operational challenges

ATA Assaudia founded as an international professional and non-exclusive strategic alliance agreements with Global R&D Center in Amman, Jordan and our partnership agreement with OP Retail (World's Leading Retail Technology Company), AAC a management consultancy & training firm operating in Jordan & MENA region and various networks and individual firms thus enabling it to choose a firm best suited to its clients' needs in virtually every country in the world.

About OP Retail

Since the establishment in 2016, OP Retail has focused on revolutionizing technologies in every retail store scenario. With over 20 years of experience in retail tech applications of our expert team, we have developed a holistic solution for retail businesses from customer analytics such as accurate people counting and heatmap, to automated versatile store audits.


Until now, we have continuously provided services to **2,000+** brands and **300,000+** stores worldwide.



We provide holistic retail solution for all scenarios













Content

OP Retail Smart Solution

Store Inspection

People Counting

Smart OA

Case Study





OP Retail Smart Solution

- -Store Inspection
- -People Counting
- -Smart OA
- -Case Study



Store Inspection | Weakness in Retail Chain Management





Paper work



Employee Dishonest



Tired of Trip



High Cost



Behavior Difference



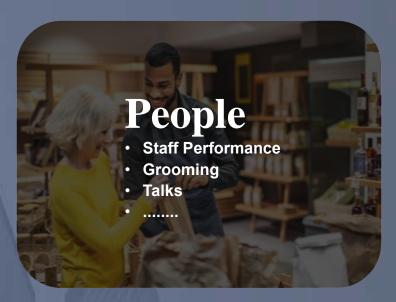
Store & Staff Management



Store Inspection | The 3 Ps On-site











Store Inspection | System Architecture





OP Retail Cloud

Dig data analysis models powered by deep learning technology with millions of retail industry sample data training.



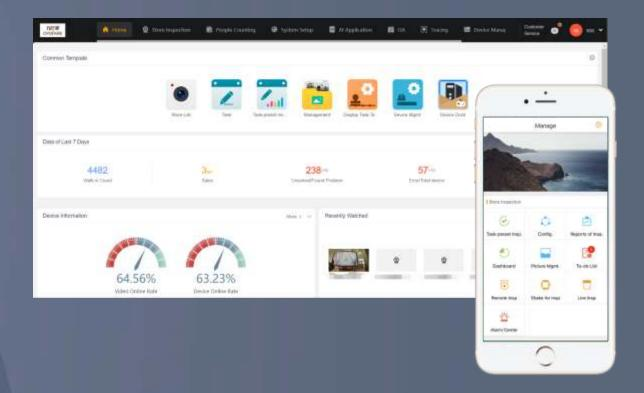
Stores

High-definition cameras, intelligent people counter, and other hardwares



Client

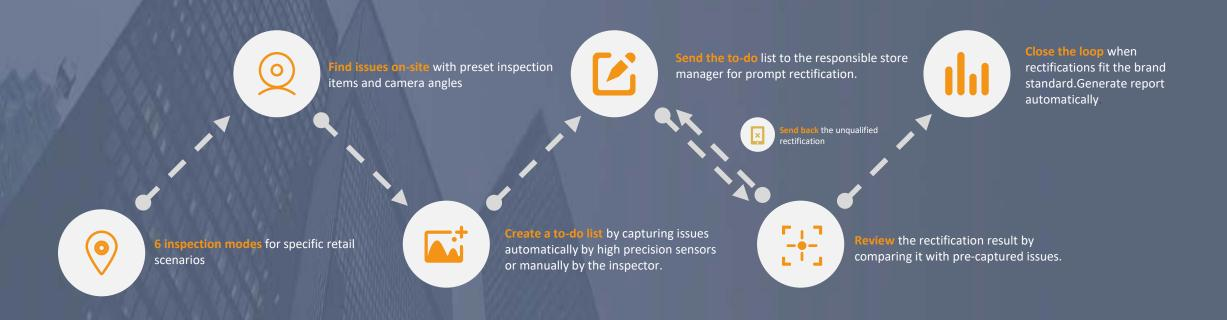
Use app and PC at the same time to complete store management work, no user limitation.



Store Inspection | System Logic of Live Inspections



Maximize Store Operation Efficiency





Store Inspection | Advantages



01

Break distance/time limitations, get control of all stores online



02

6 inspection modes for specific retail scenarios



03

Regulate the behavior of employees and improve customer satisfaction







04

Analyze and summarize by reports, and improve accordingly





Store Inspection | Store Inspection Functions





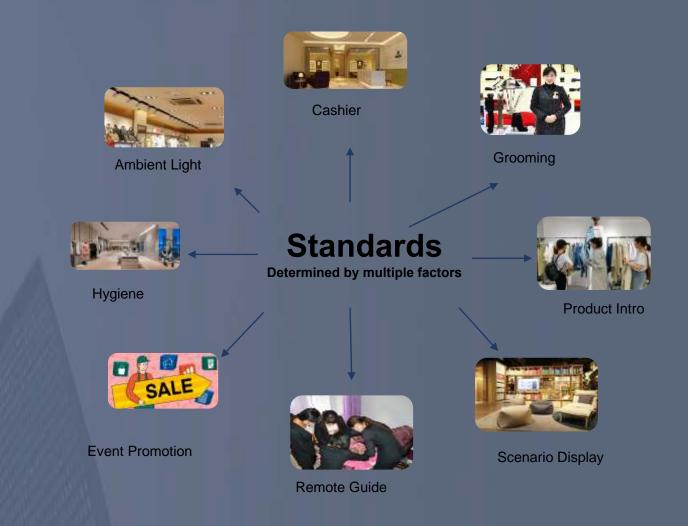
Video Inspection

Remote Inspection

Live Inspection

Task-Preset Inspection

Random Inspection





Store Inspection | Video Inspection Process





Live Steam

Remote Playback

Devices

Scenario

Check List

PTZ Presets

Mobile App

Inspectors & Supervisors

PC

Record & Analyse





Store Inspection | Remotely Inspection



A Remotely On-site inspection Experience

Result

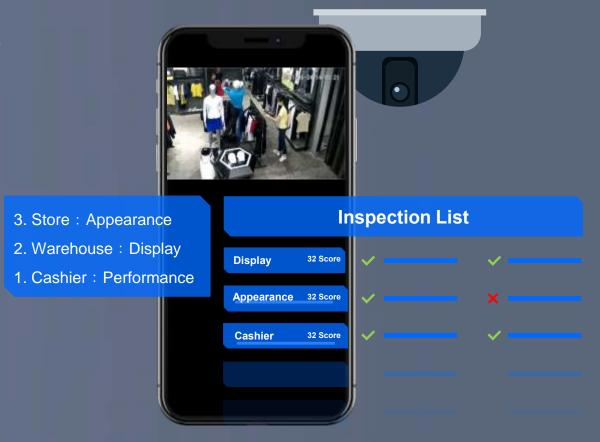
- Contactless
- Auto Recording
- Auto Scoring
- History Search
- Insightful Analysis

Check List

- Synchronize brand standards
- Evolving check list for optimal experience
- Pinpoint issues

Performance

- Real- time video
- Multi-device collaboration
- PTZ camera control





Store Inspection | Live Inspection



Paperless Operation



On-site Sign-ir

- Positioning
- Photos



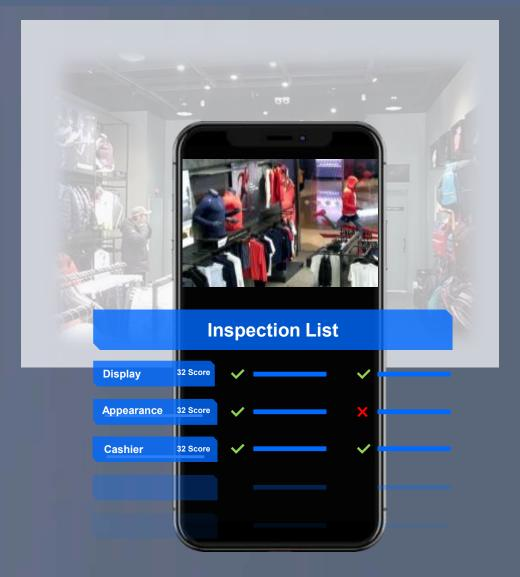
Inspection Work

- Sync Brand standards
- Paperless
- Photo illustration
- Auto save



Report

- Auto Scoring
- Signature Confirmation
- History Review





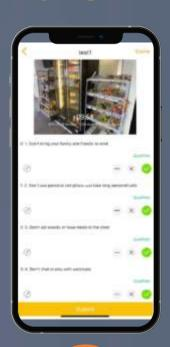
Store Inspection | Task Preset Inspection



Devices process automatically for inspectors' prompt judgment

+ To Create a Classification		Inspection Items
Please order keywo Search Re	eset	mape coon items
Basic Management 🙋 📋	4	1. The goods shall be nea.
Environment	5	2. During the night operati
Pair Shelf Liber	1	3, Non personal stuff in s.
Vork performance	4	4. All kinds of certificates
Appearance(groo	5	
Operation	4	

Tank Name	hind m	
Tasa Type	General Inspection	
Execution Type	By Scarvino	×
Scenario	Operation seed	
Store Name	Seed states	-1
Start Date	E 2021 10-15	
End Date	≥5522-01-01	
That Tick Validity Days	3	Des
Task Period	Week	×
Exec Dwin	Wednesday - Trunciny - Fistory - Saturday -	
Exectime	() 15 (S	0



Standard

Task

Inspect



Store Inspection | Applicable Scenarios



Applicable for most of the retail scenarios



▲ Price Tag

Are they missing?
Are they consistent between product and display shelves?



▲ Shelf Display

Do they fit the orderliness, richness, and fullness standard?
Are products displayed correctly?



Environment

Store cleanliness
Conform the decorated correctly for the festival ambient



▲ Customer Service

Is your staff proactive and enthusiastic?
Do they notice customers' needs and promote accordingly?



▲ Cashier

Management

Do your staff provide service with the standard process and script? Are products correctly displayed, sorted?



▲ Performance

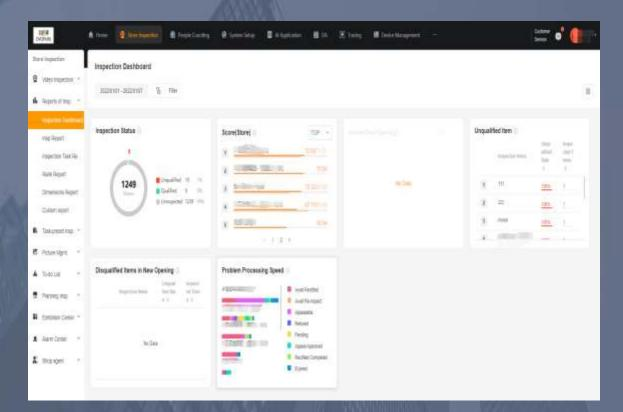
Do your staff have the right attitude, serve by standard? Are they implement standards as required?

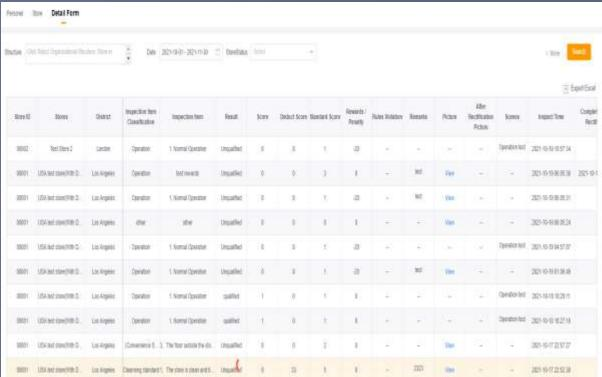




Store Inspection | Store Performance Report







Inspection Dashboard

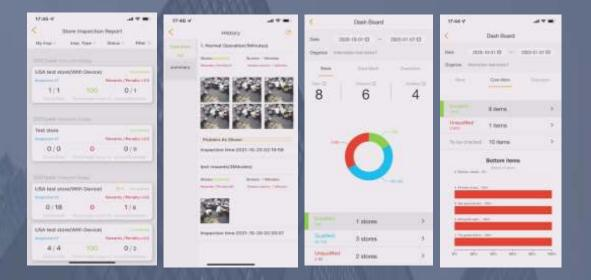
Inspection Reports



Store Inspection | Store Inspection Mobile Application



Inspection reports from mobile application



Inspect and check reports on mobile devices

- Easy-to-use
- Easy access
- Mobile application



SaaS

- ios
- Android



Store Inspection | Comparison



Difference between traditional store inspection and our solution

Reduce 40% annual operation cost compared with traditional inspection method, optimizing ROI

Traditional	 2 stores maximum per day 1 day pending 1 day rectify 1 day report	4 stores maximum Inspect only once	 Low Efficiency Time-consuming and expensive travel expense Long pending the rectification period Subjective manual report
OP Retail Smart Solution	 Max 20 stores per day (Avg 20mins per stores) Automatically generated reports 1 day for re-inspection 	40 stores max Inspect twice to ensure authenticity	 ✓ Inspect online without limitation of distance ✓ Clearer inspection procedure and check list ✓ Efficient re-inspection of rectification ✓ Auto-generated reports with objective data & insightful analysis

Store Inspection per week per employee



Task of OP

inspection

Retail's store

Store Inspection | Case study of Digital shop




Famous digital retailer A has more than 600 stores in tier one, two, and three cities, 30% of which are direct-sale stores, while the franchise stores occupy 70% of the total number. Manage such many stores is not easy, thus A has 70 inspectors in the Operation Management Department for the brand standardization

Traditionally, The inspectors of A would need to go to the store they are responsible for 4 times every month to see if the store's operation fits the brand stands. The inspection items include shelf&goods display, cleanliness, staff situation and service providing, etc.

By using OP Retail smart store inspection, the inspectors only need to go to stores once per month for basic training of store employees. The other inspection tasks now can be done online, reducing travel expenses and cost of time thus result in higher efficiency.

Inspect 20 stores per day(20mins/stores), inspect 3 rounds every week(Mon, Wed, Fri),

automatically generated reports, re-inspect the most problematic store for the rest 2 days



	Number of management stores / person	Monthly salary + Social Security + travel	Labor cost / year	Hardware Cost	Software Cost	Management cost / store (first year)	Cost Down	Management cost / store (next year)	Cost Down	
Traditional store inspection	8	¥ 13.000	¥ 156.000	¥3.000	¥0	Y22.500	40.89%	19500	56.92%	
OP Retail's store inspection	20	¥ 11.000	¥ 132.000	¥4.900	Y1.800	Y 13,300		8400		
Task of Traditional store inspection	C	er day, takes 4 days fo	or a full inspection c	ycle and 1 da	y for the report.		The second second second visiting and	ncy, time-consuming to the same as the inspection		



- 1. Enlarge inspect management circle with clearer objectives.
- 2. Stores can be managed remotely. Staff is more proactive.



Store Inspection | Store Inspection Hardware





NVR Smart Network Video Recorder

- Centralized management of Cams, and automatic sending inspection tasks.
- · Safely Video Recording





HD PTZ Cam

- Support to cover the 100-150 square meter area.
- Lens; 4.7-94mm, support 360° rotate and zoom
- 25x optical zoom





HD Fixed Turret Cam

- · Fixed HD Dome Cam
- Support to cover 30-50 square meter area.
- · Use for Cashier, Warehouse, Hallway shooting

- ✓ Lowest Blurriness
- √ Long durability

- ✓ High Resolution
- ✓ Best Connection Stability

✓ Power Over Ethernet (Poe)





OP Retail Smart Solution

- Store Inspection
- -People Counting
- -Smart OA
- -Case Study



People Counting | Issues



The new store hasn't reached the BEP(Break-even point). The data of Walk-in / Passing store Count helps expansion department to analyze the core issues.

How many customer Visited my store?

Measures

- 1. Store image upgrade
- 2. Improve promotion and draw more attentions

How many customers

Walked pass my store
every day?

Measures:

- 1. Review location data
- 2. Adjust floor/position



Digitize your store data

Why customer walk in my store but bought nothing?

Measures:

- 1. Analyze customer preference of the business circle
- 2. Optimize service quality, enhance communication script training



People Counting | Customer Funnel Analysis



Out side

2416 people

What kind of people passing by?

Walk-in

513 people

Who? What do they checked?

Purchase 107 people Have have they purchased

Re-purchase

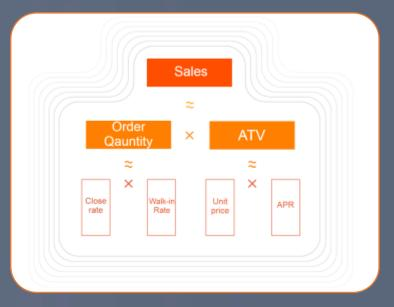
35 people

Why?

Grasp key people counting data, Increase store performance

- How many customers are outside the store?
- How many customers are coming in?
- Who came in?
- Where do the customers go in the store?
- What do customers do there?
- Where do customers stop to browse?
- How much value do customers end up buying?

Focusing on Precision & Analysis Link sales data, help you find the secrets behind data







Based on Edge computing, accurate recording the customer flow data: in & out.



Coun

Accurately count the walk in & out passenger flow at each entrance, count and show the real-time data



Analysis

Analyze the customer flow and sales of the store to explore the reasons behind the rise and fall of the data










Model	PC4
Lens resolution	5 mega pixel
Install height	2 .8 m~ 4.5m
Detect range	2.8m~5m
System backup	Flash storage, 30 days storage, automatic return
Accuracy	≧96%
Power	5 V power adapter/5 V POE power adapter
Power supply	DC 5 V±10%
Installation method	Ceiling installation



PC4 Installation Picture











Binocular stereo vision people counter, track customer traffic while respecting privacy









Model	PC5
Frame rate	1~25fps
Install height	2.3m~6m
Detect range	1.3m~5.5m
System feature	Built-in video analysis intelligent algorithm, support real-time statistics of the number of passengers in and out of the area, can exclude the background, light, shadow, shopping cart and other stuff.
Accuracy	≧98%
Power	DC12V±10%, not higher than 12V



PC5 Installation Picture











Head & Shoulder Detection Intersection Analysis

- Walk in Count
- Walk our Count
- Enter Rate



Walk-in Rate = Walk-in Count / Passing Store Count











PC6 Installation Picture

Pass-by traffic counting

Counts outdoor traffic on the main passage.

The camera could be vertically installed above the outdoor passage when the store is in the shopping mall. If not, it would be on the store entrance







Accurate People Counter

Based on the video stream analysis, no capture, no storage, no transmission. Embedded edge computing, passenger flow de-duplication statistics, analyzed customers Gender Rate. Age Distribution, Consumption characteristics, Product attention, Commodity popularity etc.



Information Security



De-duplication Statistics



Customer Group Analysis







PC8 Installation Picture







People Counting | Customer Flow Report



- Accurate people counting statistics
- Automatically generated report with panoramic insight

Sales Close Rate Store rank Customer Flow

APR Data Trend ATV



Report(Web)- Sales/Counting



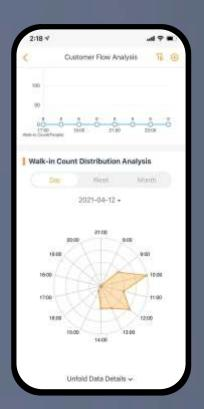
People Counting | Customer Flow Report App



All front-end people count statistics Will automatically generate a clear passenger flow report







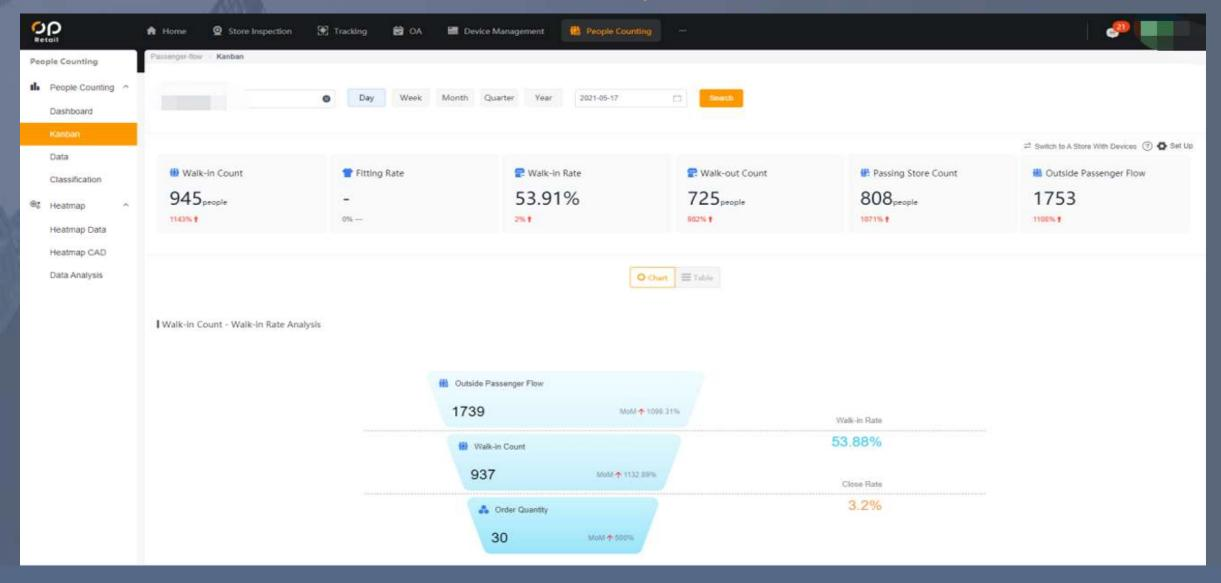




People Counting | Customer Flow Report Web



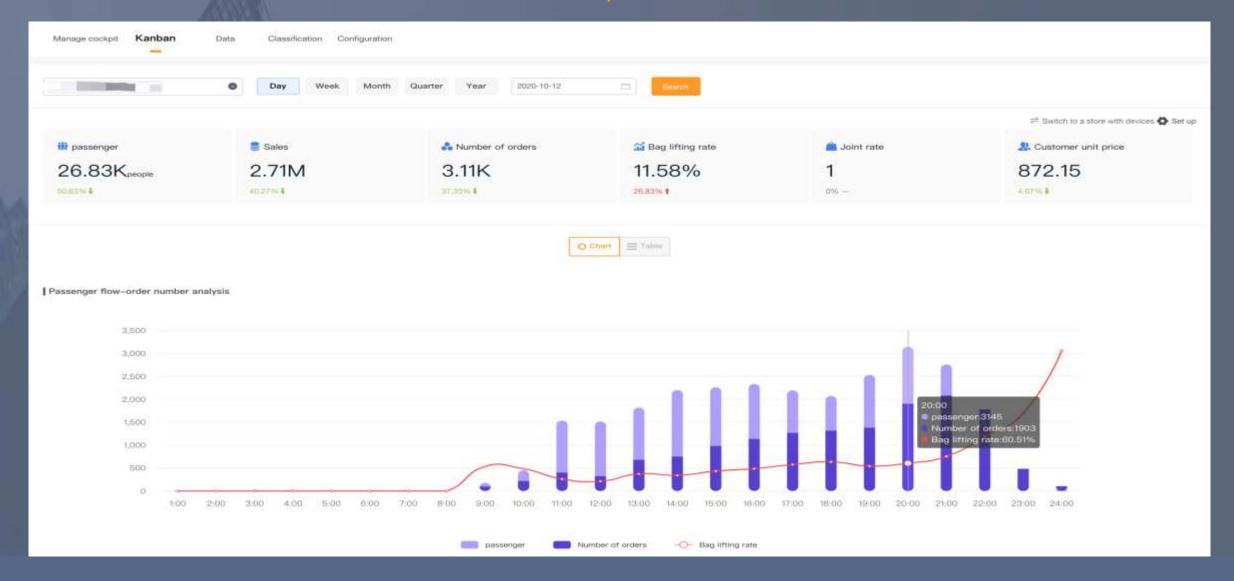
KanBan report







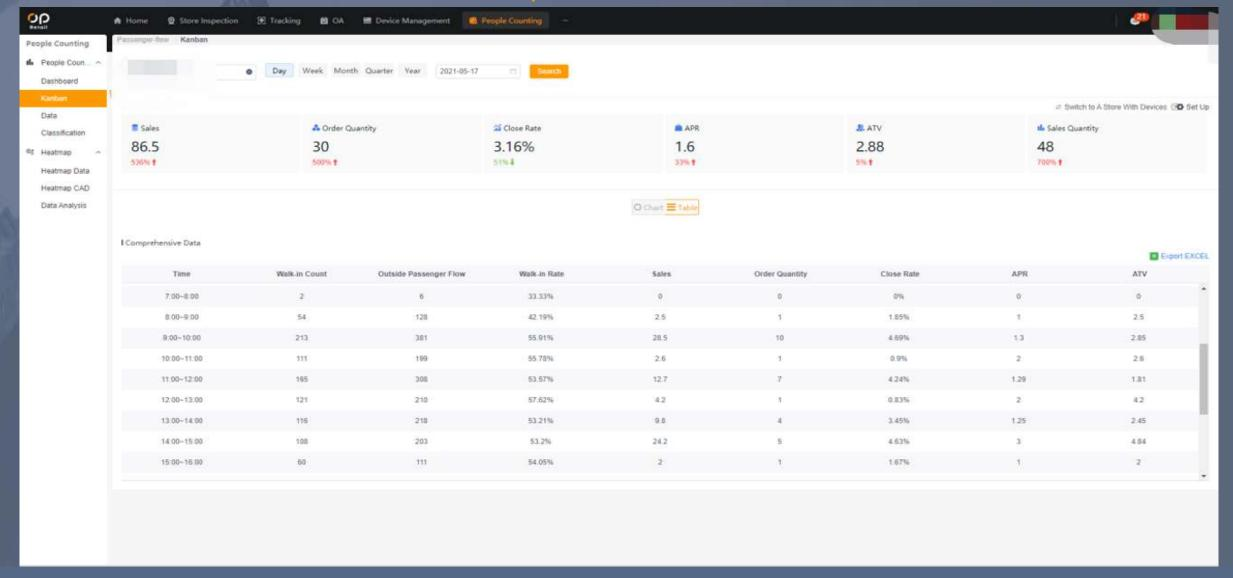
KanBan report - Chart







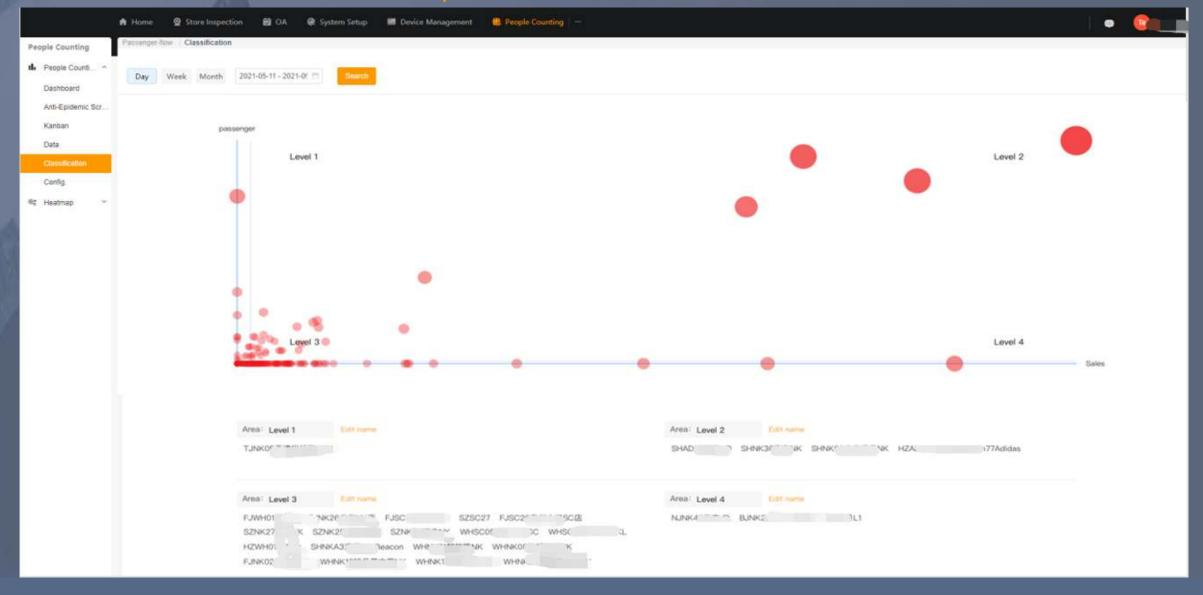
KanBan report- Data table







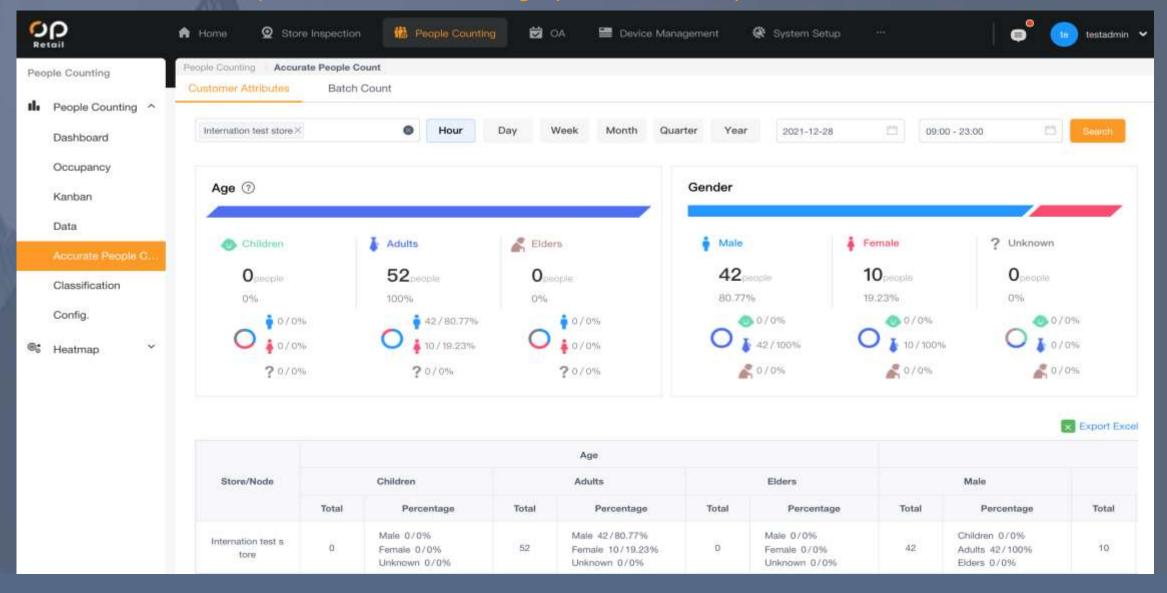
Classification report - 4 level classification of sales







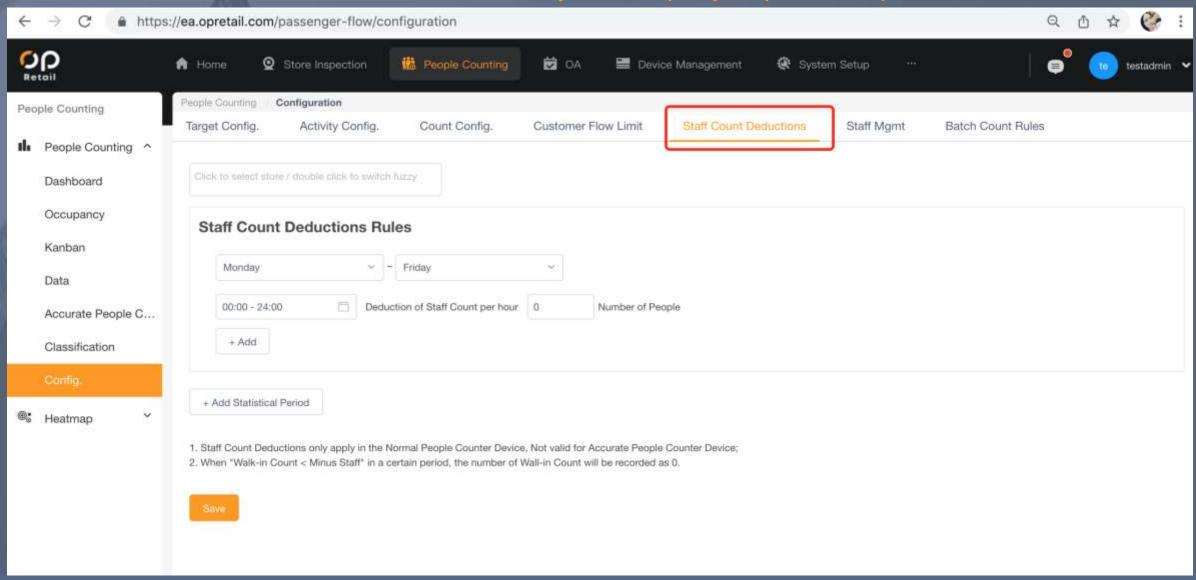
PC8 Report - Customer demographic, can be exported into Excel







Staff exclusion, customizable for your company's specific requirement





People Counting | Heatmap Analysis System





- **1.Understand the Customer Behavior**
- **2.**Analyze Customer's Attention of the product
- 3. How many Customer attention in product, how long they watched?
- **4.Optimized the Product Display**



People Counting | Heatmap Analysis System



Optimize Decoration

Optimize Store Layout

Optimize Product Display

Customized Detection

Promotion Effectiveness

Marketing Strategy








PC4







Based on Product Area to provide Accurate Data for Marketing support



Total Traffic (506 persons)

Dwell traffic (98 persons)

Dwell rate (19.4%)

Avg dwell time (19.33s)











OP Retail Smart Solution

- Store Inspection
- -People Counting
- -Smart OA
- -Case Study



Smart OA | Attendance System



Attendance & Shifts Management

- Complete Internal Attendance System
- Multi Store Operation
- Shifts Arrangement
- Reports
- Treble Confirmation to avoid Staff Cheat
- Attendance Request Appeal Processes

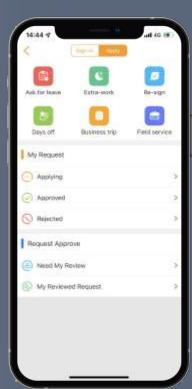














Smart OA | Task System



Task System

OP Retail task system enables you to Initiated tasks online anytime and anywhere. You can specify task contents and deadline for multi-departmental cooperation, optimizing internal collaboration efficiency.



Account Director **Read** and **Completed** the Task







Task for Stores, Accounting, HR, Marketing, After-sales departments: submit a quarter summary of work by April 10



HR Director **Read** the Task

After-sales Director **Replied** in the task '**Received**'

Smart OA | Work Moment



Work Moment

A variety of templates help to achieved Workflow Traceability

- Work Log
- Job shift change
- Work handover
- Performance Show
- •



Communication

Business Info

Store Manager Work log **Templates**

Work Log

Shifts Change

Work Handover

Loss Reporting

Workflow

•••

Information Release

Feedbacks

Sharing





OP Retail Smart Solution

- Store Inspection
- -People Counting
- -Smart OA
- -Case Study

Case Study



Expo 2020 Country: Dubai, UAE Sector; Expo & Restaurant

World Expos Open from 1 October 2021 – 31 March 2022 in Dubai, United Arab Emirates, under the theme 'Connecting Minds, Creating the Future', aiming to celebrate innovation, educate the public on progress made by humanity, and foster cooperation between businesses, academics, scientists and countries.

Application

OP Retail people counting

- Analyze the flow of people in their different exhibition halls
- Analyze popularity of products in different showrooms
- · Optimize their service with analytics for better showcase





Gadget Time Sector: Electronics

Introduction

Founded in 2010, Gadget Time has come a long way from its beginnings in a small store in Canal Walk Shopping Centre, Cape Town, they provide many Gadgets and Gizmos for mobile and household devices, a wide and unique range of electronic accessories and protective covers, as well as a huge collection of Japanese Anime merchandise and office toys.

Application

OP Retail people counting & smart store inspection

- Analyze the people flow with sales performance, predict traffic trends
- Analyze popularity of products in shelves
- Reduce budget on the store management & Strength operating efficiency









SKECHERS &

Adidas Sector: Sport Shoes&Clothes

Introduction

Skechers is an American lifestyle and performance footwear brand, Headquartered in Manhattan Beach, California, the brand was founded in 1992 and is now the third largest athletic footwear brand in the United States. There are 4,057 company-and third-party-owned retail stores worldwide.

Application

OP Retail human contour recognition people counting

- Recognize customer demographic for a better understanding of customer shopping behaviors
- Exclude employees automatically
- Analyze the people flow with sales performance, predict traffic trends
- Reduce budget on the store management &Strength operating efficiency





Roxie Country: USA Sector: Supermarket

Introduction

Roxie Market & Deli was founded in San Francisco, USA on 2004, near by Silicon Valley and UCSF(one of the most respected medical schools in the United States). Roxie Market&Deli focus on providing premium product including food(Imported from Europe), wine, spirits, seasonal fresh food, etc.

Application

OP Retail people counting & smart store inspection

- Analyze the people flow with sales performance, predict traffic trends.
- shopping behaviors
- Remote inspection, execute corrective action efficiently
- · Automatic shelf replenish, daily tasks sequence
- Reduce budget on the store management &Strength operating efficiency









Huawei Country: Taiwan, China Sector: Mobile Device

Introduction

Established in 1988, Huawei Technologies is a high-tech enterprise that specializes in R&D, production, and marketing in the mobile market. With thousands of Mobile Phone Retail Stores distribute all the cities and towns over the different countries and regions.



Application

OP Retail people counting

- Analyze the people flow with sales performance, predict traffic trends
- nalyze popularity of display counters with heatmap

VIVO Country: Taiwan, China Sector: Mobile Device

Introduction

VIVO is a Chinese technology company headquartered in Dongguan, Guangdong that designs and develops smartphones, smartphone accessories, software and online services.

Since its founding in 2009, Vivo has expanded to over 100 countries around the world.

Application

OP Retail people counting & smart store inspection

- Analyze the people flow with sales performance, predict traffic trends
- Analyze popularity of products in shelves with heatmap
- Reduce budget on the store management & Strength operating efficiency



Our Clients









































































Our Clients



































































ATA Assaudia Technology

&

World's Leading Retail Technology Company



www.ata-cit.com



info@ata-cit.com



058 000 8982 - 0<u>50 343 7198 - 055 905 8887</u>

Follow Us





